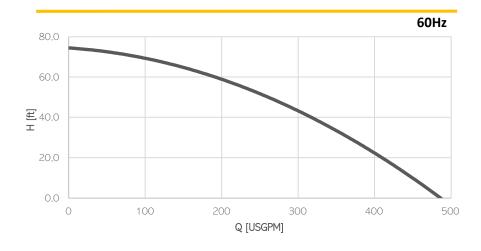
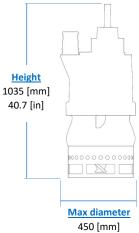
ELECTRIC PUMP EL10

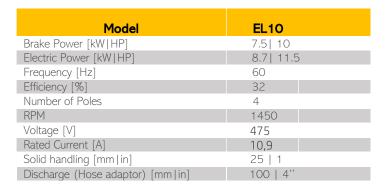












450 [mm] 17.7 [in]

Electrical motor

KG

Weight

(without cable)

280 [kg]

617 [lb]

🅸 Materials

Insulation class H

Part	Standard
Casing	Cast Iron EN-GJS500
Body	Cast Iron EN-GJS500
Wear Parts	High chrome EN-GJN-HV600 (CH6)
Minimum hardness [HB]	550
Main shaft	High tensile 39NiCrMo3
PH Range	5-10



Seals and lubricants

1 x SHD-GC cable 15m (50ft)

Version	STANDARD
Motor Side	MECHANICAL
Impeller Side	MECHANICAL
Oil type	ISO32



Operating Conditions

Max liquid temperature 35°C Min Submersion depth 380mm